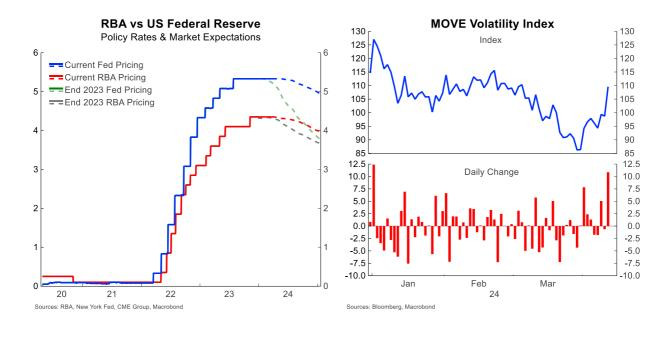


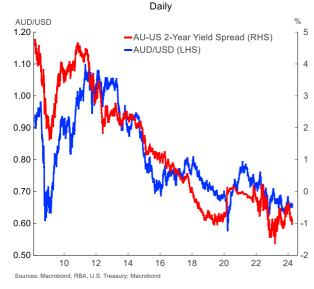
Thursday, 11 April 2024

Foreign Exchange Insights 'Higher for Longer' Risks Deepen

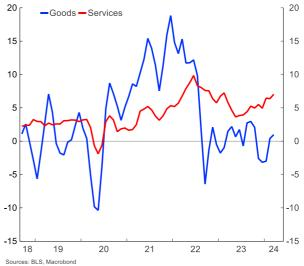
- There were massive moves in financial markets overnight after the US inflation report printed above market expectations for the third straight month.
- The US consumer price index (CPI) rose by 0.4% in March, higher than the consensus forecast for a rise of 0.3% and taking the annual rate up 0.3 percentage points to a six-month high of 3.5%. The core CPI, which excludes food and energy costs, increased by 0.4% last month and the year-on-year rate remained unchanged at 3.8%, defying expectations for a downtick.
- Paired with the recent blockbuster jobs report, it spurred traders to lengthen the odds on when the US Federal Reserve will start cutting rates.
- The MOVE index measuring volatility in bond markets recorded its second biggest spike in 2024, as the US 2-year yield jumped the most in almost 13 months and the 10-year yield by the most in 18 months (in basis points).
- Since the start of this year, when speaking with our customers, a consistent risk we've flagged is the potential for the "higher for longer" theme to continue.
- The recent data in the US is suggesting persistent price pressures are an ongoing risk and the return to the inflation target may take longer.
- In Australia, it's a different story with recent data showing a faster fall in inflation than
 policymakers expect, although the unemployment rate has remained very low. It means
 markets no longer expect policy rates by the end of this year to be markedly different from
 where they are today as they did at the end of 2023 (see chart below).
- Further, markets now see a wide differential continuing (blue and red dotted plot) between US and Australian policy rates rather than narrowing as they did at the end of 2023 (green and grey dotted plot).
- This has implications not just for bond markets but also the Australian dollar. The divergence in rate cut timing risks for the RBA and Fed will continue to dominate the outlook for the AUD/USD and Australian importing and exporting businesses.
- The AUD/USD has spent the past year in a trading range of 62.70 US cents and 68.55 US cents. It has been constrained from piercing through 69.00 US cents by the appeal of higher US interest rates relative to Australian interest rates.
- Overnight, the AUD/USD had its biggest move lower in 13 months with the move from 66.29 US cents to 65.12 US cents.
- In the near term, the AUD/USD may rise modestly and try to consolidate after the massive moves overnight, but the risk is that the AUD/USD remains under downward pressure in coming months if the data continues to fail to endorse a near term rate cut from the US.



AUD vs AU-US 2-Yr Yield Spread



US Consumer Price Index Quarterly Annualised % Change, ex. Energy



Besa Deda, Chief Economist Ph: 0404 844 817

Contact Listing

Chief Economist

Besa Deda dedab@banksa.com.au (02) 8254 3251

Senior Economist Jarek Kowcza jarek.kowcza@banksa.com.au 0481 476 436 Economist

Matthew Bunny matthew.bunny@banksa.com.au (02) 8254 0023

Associate Economist Jameson Coombs jameson.coombs@banksa.com.au 0401 102 789

The information contained in this report (.the Information.) is provided for, and is only to be used by, persons in Australia. The information may not comply with the laws of another jurisdiction. The Information is general in nature and does not take into account the particular investment objectives or financial situation of any potential reader. It does not constitute, and should not be relied on as, financial or investment advice or recommendations (expressed or implied) and is not an invitation to take up securities or other financial products or services. No decision should be made on the basis of the Information without first seeking expert financial advice. For persons with whom BankSA has a contract to supply Information, the supply of the Information is made under that contract and BankSA's agreed terms of supply apply. BankSA does not represent or guarantee that the Information is accurate or free from errors or omissions and BankSA disclaims any duty of care in relation to the Information and liability for any reliance on investment decisions made using the Information. The Information is subject to change. Terms, conditions and any fees apply to BankSA products and details are available. BankSA or its officers, agents or employees (including persons involved in preparation of the Information) may have financial interests in the markets discussed in the Information. BankSA owns copyright in the information unless otherwise indicated. The Information should not be reproduced, distributed, linked or transmitted without the written consent of BankSA.

Any unauthorized use or dissemination is prohibited. Neither BankSA- A Division of Westpac Banking Corporation ABN 33 007 457 141 AFSL 233714 ACL 233714, nor any of Westpac's subsidiaries or affiliates shall be liable for the message if altered, changed or falsified.