# **IMPACT OF COVID-19 ON BUSINESSES IN AUSTRALIA**

BANKSA ECONOMICS

26 March, 2020

# CONTENTS

		Page
•	Overview	3
•	Survey details	4
•	Survey questions	5
•	Business impact by employment size	6-7
•	Business impact by industry – past 2 weeks	8
•	Business impact by industry – coming months	9
•	Types of impacts on businesses	10
•	Word cloud – How are businesses impacted now?	11
•	Word cloud – How are businesses impacted in the future?	12
•	Contacts page	13
•	Disclaimer	14



## **OVERVIEW**

- The Australian Bureau of Statistics (ABS) today released a report highlighting the prevalence and nature of adverse impacts from COVID-19
  experienced by businesses in mid March.
- The survey was conducted between 16 and 23 March and finalised on March 23. The Federal government's announcement of Stage 1 restrictions on social gatherings was announced 22 March, but there was some speculation of restrictions ahead of the announcement.
- This survey showed that a high number of businesses have been impacted by COVID-19 (49%) and more are expected to be impacted in coming months (86%).
- Businesses operating in accommodation & food services were the most adversely impacted, followed by arts & recreation services and both retail trade and wholesale trade.
- By contrast, businesses in professional, scientific & technical services, electricity, gas & water supply and mining were the least adversely impacted by COVID-19 in the previous two weeks.
- Accommodation & food services is expected to continue to experience an acute adverse impact in coming months. But in coming months, the survey indicates wholesale trade as the industry expected to be most adversely impacted.
- Industries in the top five of industries most adversely impacted by COVID-19 are also significant employers in Australia.
- A fall in local demand was the most common impact experienced by businesses. It is also the most common impact expected in coming months.
- Of impacted businesses, over a third had experienced staff shortages and 59% expected to experience staff shortages in coming months.
- The ABS also provided word clouds to illustrate additional impacts identified by businesses. Cash flow issues was one of the largest themes
  identified as an additional impact over the last two weeks, but the most prominent theme shifts to business closures for concerns around the
  future. Job losses was also a big theme for the future.
- This report highlights that businesses in the current environment are trying to preserve cash and mitigate costs to survive the crisis.
- Australia cannot avoid a recession and we now expect the recession to extend to the September quarter. The duration of the recession depends
  on the duration of this health crisis and how long it takes for the number of new daily infections to peak.



#### SURVEY DETAIL

- The Australian Bureau of Statistics (ABS) today released a publication giving information on the prevalence and nature of adverse impacts from COVID-19 experienced by businesses operating in Australia in mid March.
- A sample of 3,000 businesses was selected for this survey. The response rate was 41%.
- The data in this survey was collected from 1,217 businesses through a telephone-based survey.
- These businesses form a sub-sample of those included in the March quarter 2020 business indicators survey, also published by the ABS.
- Data collection started on March 16 and was finalised on March 23.
- This survey was conducted mostly before the Federal government's 22 March announcement of Stage 1 restrictions on social gatherings, but there was some speculation of restrictions ahead of the announcement.
- Response rates were significantly lower than typical ABS collections (41%).
- Businesses who did not respond might not have done so because they are adversely impacted by COVID-19. If this
  were the case there is potential for systematic bias in these estimates. That would mean that the responses in this
  survey would underestimate the impact of COVID-19 on businesses.



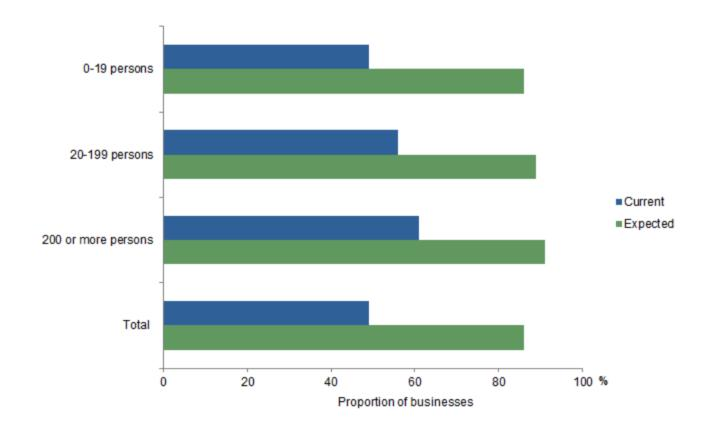
# **SURVEY QUESTIONS**

1	(a) In th	) In the last two weeks, was your business adversely impacted by Coronavirus (COVID-19)?		
		Yes		
		No		
	(b) How has Coronavirus (COVID-19) adversely impact your business? (select all that apply)			
		Reduced local customer demand		
		Reduced international customer demand (either overseas based customers or visiting international tourists)		
		Reduced stock or raw materials (such as material inputs)		
		Increased costs of stock or raw materials (such as material inputs)		
		Staff shortages due to COVID-19 related illness, quarantine measures, school closures or transport interruptions		
		Other (please specify)		
2	(a) Do you expect Coronavirus (COVID-19) to adversely impact your business in coming months?			
		Yes		
	□ No			
	(b) How do you expect Coronavirus (COVID-19) to adversely impact your business, for example? (select all that apply			
		Reduced local customer demand		
		Reduced international customer demand (either overseas based customers or visiting international tourists)		
		Reduced stock or raw materials (such as material inputs)		
		Increased costs of stock or raw materials (such as material inputs)		
		Staff shortages due to COVID-19 related illness, quarantine measures, school closures or transport interruptions		
		Other (please specify)		

 These were the questions asked in the survey conducted by the ABS.



#### BUSINESSES IMPACTED BY EMPLOYMENT SIZE



- A high number of businesses said they were impacted by COVID-19.
- The survey showed 49% of businesses surveyed had experienced an adverse impact as a result of COVID-19 during the previous two weeks and 86% of businesses expected to be impacted in future months.
- Businesses with more staff were impacted more deeply, however, the impact was broad-based.
- All businesses expect the impact to deepen significantly in the future (as reflected in the green bars on the chart on the left).



### MANY INDUSTRIES IMPACTED ARE LARGE EMPLOYERS

Top 5 Industries currently experiencing an adverse impact from COVID-1	Top!	<b>5 Industries</b>	currently ex	periencing a	n adverse im	pact from	COVID-19
--	------	---------------------	--------------	--------------	--------------	-----------	----------

	Currently adversely impacted by COVID-1	.9
	(% reporting yes)	% Employed of Total
Accommodation & Food Services	78	7.2
Arts & Recreation	73	1.9
Wholesale Trade	70	3.0
Retail Trade	69	9.7
Healthcare & Social Assistance	68	13.8

#### Top 5 Industries expecting an adverse impact from COVID-19

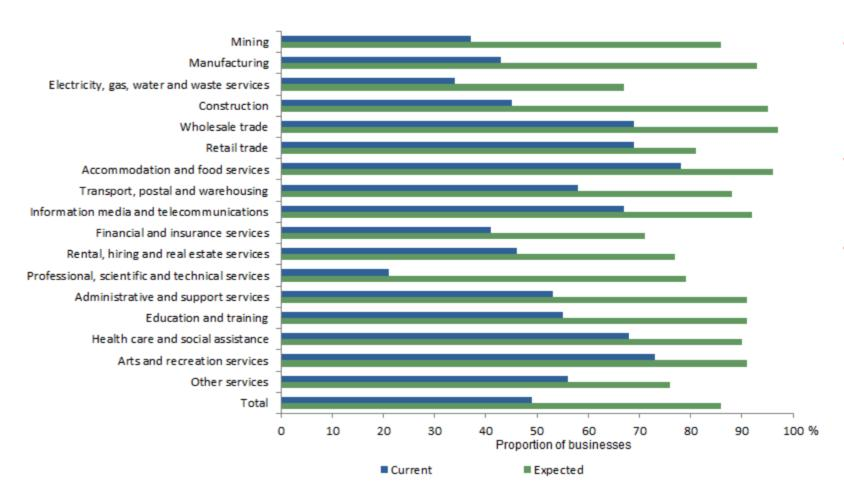
	Expected to have an adverse impact by COVID-19		
	(% reporting yes)	% Employed of Total	
Wholesale Trade	97	3.0	
Accommodation & Food Services	96	7.2	
Construction	95	9.1	
Arts & Recreation	93	1.9	
Manufacturing	92	7.0	

<sup>%</sup> reporting yes are estimates based on eyeballing the chart data provided by the ABS

- Three of the industries in the top 5 of industries experiencing the most adverse impact are significant employers in Australia. These are accommodation & food services, retail trade and healthcare & social assistance.
- Construction and manufacturing are also large employers and a high proportion of firms in these industries are expecting an adverse impact from COVID-19.



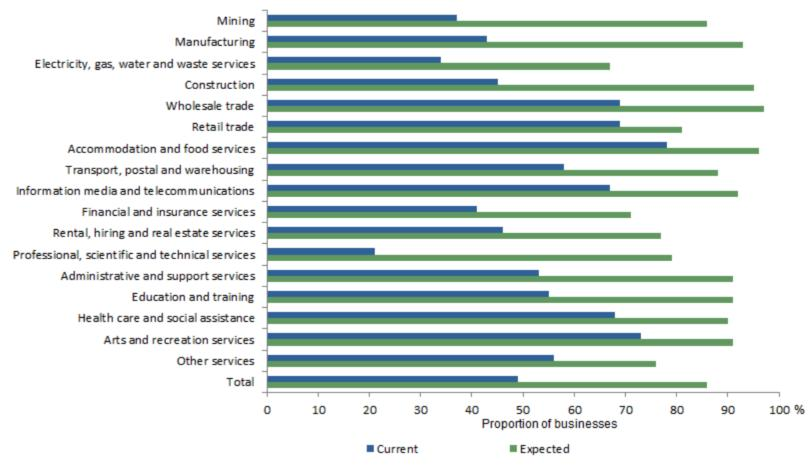
#### BUSINESSES IMPACTED BY INDUSTRY - CURRENT CONDITIONS



- Accommodation & food services
   experienced the most adverse
   business impacts in the previous 2
   weeks (at 78%).
- It was followed by arts & recreation services and both retail trade and wholesale trade.
- By contrast, businesses in professional, scientific & technical services (21%), electricity, gas & water supply (34%) and mining (37%) were the least likely to have been adversely impacted by COVID-19 in the previous two weeks.



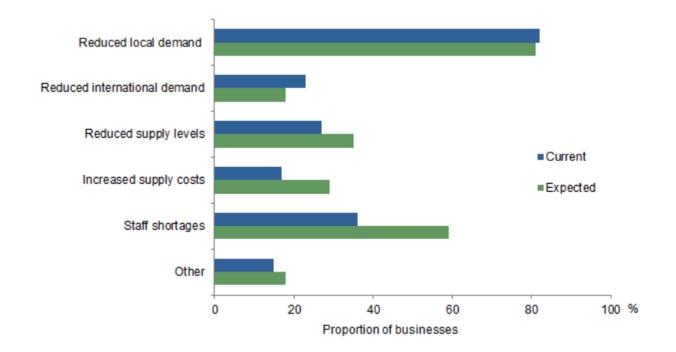
#### BUSINESSES IMPACTED BY INDUSTRY - FUTURE CONDITIONS



- Accommodation & food services (78%) is expected to continue to experience an acute adverse impact in coming months (rising from 78% of businesses impacted to nearly 100%).
- Wholesale trade is the industry expected to have the biggest impact in the future, just pipping accommodation & food services at the post.



## TYPES OF IMPACTS ON BUSINESSES



- The types of impacts reported by businesses surveyed included reductions in local demand, reductions in international demand, reduced supply levels, increased supply costs and staff shortages.
- A <u>reduction in local demand</u>, which was the <u>most common impact</u> experienced by businesses –
   82% of businesses reported this impact.
- It is also the most common impact expected in coming months (81%).
- Of impacted businesses, over a third had experienced staff shortages (36%) and 59% expected to experience staff shortages in coming months.



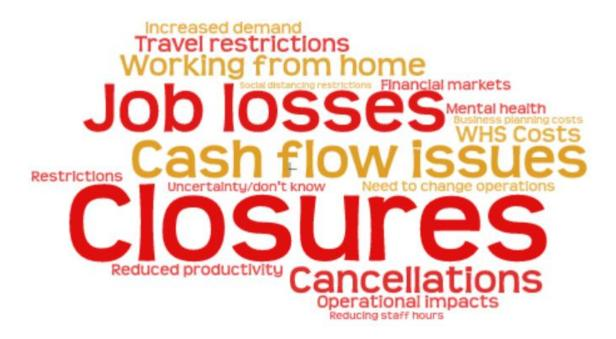
#### WORD CLOUD – IMPACTS OF LAST TWO WEEKS



- A word cloud is a collection words depicted in different sizes.
- The bigger and bolder words reflect the more common themes identified by businesses as an additional impact due to COVID-19.
- Cash flow issues was one of the key themes identified as an additional impact due to COVID-19 over the last two weeks.
- Planning costs was also a major theme.



## WORD CLOUD – FUTURE IMPACTS



- Closures is the largest theme identified as an additional impact due to COVID-19 coming weeks.
- Job losses was the next biggest theme.
- Cash flow issues are the third largest theme for coming weeks compared with the biggest theme in the past two weeks.



#### **CONTACTS**

#### **Chief Economist**

Besa Deda dedab@banksa.com.au (02) 8254 3251

#### **Senior Economist**

Janu Chan chanj@banksa.com.au (02) 8253 0898

#### **Economist**

Nelson Aston nelson.aston@banksa.com.au (02) 8254 1316



#### DISCLAIMER

The information contained in this report (.the Information.) is provided for, and is only to be used by, persons in Australia. The information may not comply with the laws of another jurisdiction. The Information is general in nature and does not take into account the particular investment objectives or financial situation of any potential reader. It does not constitute, and should not be relied on as, financial or investment advice or recommendations (expressed or implied) and is not an invitation to take up securities or other financial products or services. No decision should be made on the basis of the Information without first seeking expert financial advice. For persons with whom BankSA has a contract to supply Information, the supply of the Information is made under that contract and BankSA's agreed terms of supply apply. BankSA does not represent or guarantee that the Information is accurate or free from errors or omissions and BankSA disclaims any duty of care in relation to the Information and liability for any reliance on investment decisions made using the Information. The Information is subject to change. Terms, conditions and any fees apply to BankSA products and details are available. BankSA or its officers, agents or employees (including persons involved in preparation of the Information) may have financial interests in the markets discussed in the Information. BankSA owns copyright in the information unless otherwise indicated. The Information should not be reproduced, distributed, linked or transmitted without the written consent of BankSA.

Any unauthorised use or dissemination is prohibited. Neither BankSA- A Division of Westpac Banking Corporation ABN 33 007 457 141 AFSL 233714 ACL 233714, nor any of Westpac's subsidiaries or affiliates shall be liable for the message if altered, changed or falsified.

